

Summary of fund objective

The Fund's investment objective is long-term growth of capital. In seeking to meet its objective, the Fund invests primarily in the equity and equity related securities of companies engaged predominantly in exploring for, mining, processing, or dealing and investing in gold and other precious metals such as silver, platinum and palladium, as well as diamonds, worldwide. For the full objectives and investment policy please consult the current prospectus.

Kev facts



Shanquan Li Managed fund since June 2020

Morningstar Rating™

2

3

4

5

6

Risk Indicator 3

 $\star\star\star$

Lower risk

1

61 1 1	
Share class launch 21 June 2010	
Original fund launch ¹ 21 June 2010	
Legal status Luxembourg SICAV with UCITS status	
Share class currency USD	
Share class type Accumulation	
Fund size USD 69.49 mn	
Reference Benchmark ² Philadelphia Stock Exchange Gold & Silv (Total Return)	er Index
Bloomberg code IVGPMCA LX	
ISIN code LU0505655646	
Settlement date Trade Date + 3 Days	

Higher risk

7

Invesco Gold & Special Minerals Fund

C-Acc Shares

31 July 2024

This marketing communication is for Professional investors in Continental European countries as defined in the important information section, Jersey, Guernsey and Dubai. Investors should read the legal documents prior to investing. This document may also be used by financial intermediaries in the United States as defined in the important information section.

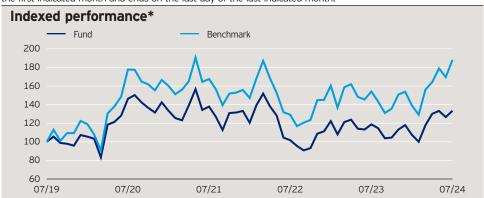
Investment risks

For complete information on risks, refer to the legal documents. The value of investments and any income will fluctuate (this may partly be the result of exchange rate fluctuations) and investors may not get back the full amount invested. The fund uses derivatives (complex instruments) for investment purposes, which may result in the fund being significantly leveraged and may result in large fluctuations in the value of the fund. As this fund is invested in a particular sector, you should be prepared to accept greater fluctuations in the value of the fund than for a fund with a broader investment mandate. Investment in instruments providing exposure to commodities is generally considered to be high risk which may result in large fluctuations in the value of the fund. Investments in small and medium sized companies involve greater risks than those customarily associated with larger companies.

Fund Strategy

The fund is an actively managed portfolio that typically invests in stocks of mining companies which provide diversified exposure to gold and other precious metals. The investment team selects stocks based on bottom-up fundamental analysis at the individual company level. Its strategy can be considered contrarian. The strategy takes a long-term view on commodity prices and focuses on companies with quality management teams and quality assets. This results in an emphasis on valuation and risk/reward profiles.

Past performance does not predict future returns. The performance period shown here starts on the last day of the first indicated month and ends on the last day of the last indicated month.



Cumulative performance*								
in %	YTD	YTQ	1 month	1 year	3 years	5 years		
Fund	13.13	7.37	5.36	12.30	-3.28	33.39		
Benchmark	22.26	10.21	10.93	22.04	12.26	88.09		
Calandar year n	orformanco*							

Calendar year performance*							
in %	2019	2020	2021	2022	2023		
Fund	37.11	32.74	-6.47	-16.45	5.94		
Renchmark	52 57	36.03	-6 46	-6.86	6.02		

Fund		37.11 32.74		-6	-6.47		-16.45			
Benchmark			52.57		36.03	-6	.46	-6.8	6	6.02
Standardise	ed rolling	12 m	nonth j	perfori	mance	*				
	07.14	07.15	07.16	07.17	07.18	07.19	07.20	07.21	07.22	07.23
in %	07 15	07 16	07 17	07 18	07 19	07 20	07 21	07 22	07 23	07 24

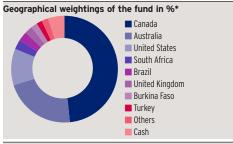
	07.14	07.15	07.16	07.17	07.18	07.19	07.20	07.21	07.22	07.23
in %	07.15	07.16	07.17	07.18	07.19	07.20	07.21	07.22	07.23	07.24
Fund	-44.31	90.32	-17.09	-15.16	15.46	46.26	-5.71	-26.23	16.75	12.30
Benchmark						77.74				

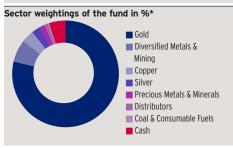
The performance data shown does not take account of the commissions and costs incurred on the issue and redemption of units. Returns may increase or decrease as a result of currency fluctuations. The investment concerns the acquisition of units in an actively managed fund and not in a given underlying asset.

Invesco Gold & Special Minerals Fund

C-Acc Shares 31 July 2024

Top 10 holdings*	(total holdings: 125)
Holding	%
Agnico Eagle Mines	5.1
Barrick Gold	4.8
Northern Star Resources	4.5
Newmont	4.2
Ivanhoe Mines	3.8
Alamos Gold	3.3
Evolution Mining	3.2
Wheaton Precious Metals	2.7
Bellevue Gold	2.5
De Grey Mining	2.5





NAV and fees	
Current NAV USD 7.67	
12 month price high USD 8.18 (17/07/2024)	
12 month price low USD 5.69 (05/10/2023)	
Minimum investment ⁴ USD 1,000,000	
Entry charge Up to 5.00%	
Annual management fee 1.0%	

Ongoing costs 5 1.39%

Geographical weightings*		Sector weightings*	
	in %		in %
Canada	48.4	Gold	78.7
Australia	21.7	Diversified Metals & Mining	6.8
United States	11.1	Copper	3.7
South Africa	3.0	Silver	2.7
Brazil	2.8	Precious Metals & Minerals	1.6
United Kingdom	2.4	Distributors	1.0
Burkina Faso	1.9	Coal & Consumable Fuels	0.3
Turkey	1.7	Cash	5.0
Others	2.0		
Cash	5.0		

Financial characteristics*	
Average weighted market capitalisation	USD 11.72 bn
Median market capitalisation	USD 1.53 bn

3 year characteristics**	
Alpha	-4.47
Beta	0.91
Correlation	0.94
Information ratio	-0.44
Sharpe ratio	-0.14
Tracking error in %	11.04
Volatility in %	31.92

For detailed information about the 3 year characteristics please see http://assets.invescohub.com/invescoeu/glossary.pdf.

Invesco Gold & Special Minerals Fund

C-Acc Shares 31 July 2024

Important Information

¹The Original Fund Launch date relates to the previous fund named: Invesco Gold & Precious Metals Fund, which was renamed to Invesco Gold & Special Minerals Fund on 12 November 2020.

²Previous Benchmark: Philadelphia Gold & Silver PR up to 31 March 2020.

³The Risk Indicator is subject to change and is correct based on the data available at the time of publication.

⁴The minimum investment amounts are: USD 1,000,000 / EUR 800,000 / GBP 600,000 / CHF 1,000,000 / SEK 7,000,000. Please

contact us or refer to the most up to date Prospectus for details of minimum investment amounts in other currencies.

The Ongoing costs represent management fee and operating fee of the Share class (including the operational expenses of the underlying funds). It excludes portfolio transaction costs. It is a percentage of the value of your investment per year. This is an estimate based on actual costs over the last year, or on expected costs if newly launched.

This marketing communication is exclusively for use by Professional investors in Continental Europe, Jersey, Guernsey and Dubai. This communication may also be used by financial intermediaries in the United States as defined below. It is not intended for and should not be distributed to the public. For the purpose of the distribution of this document, Continental Europe is defined as Austria, Switzerland, Germany, Spain, Finland, France, Italy, Luxembourg, Netherlands, Norway, Sweden. By accepting this material, you consent to communicate with us in English, unless you inform us otherwise. Data as at 31 July 2024, unless otherwise stated.

This is marketing material and not financial advice. It is not intended as a recommendation to buy or sell any particular asset class, security or strategy. Regulatory requirements that require impartiality of investment/investment strategy recommendations are therefore not applicable nor are any prohibitions to trade before publication. Views and opinions are based on current market conditions and are subject to change. For information on our funds and the relevant risks, refer to the Key Information Documents/Key Investor Information Documents (local languages) and Prospectus (English, French, German, Spanish, Italian), and the financial reports, available from www.invesco.eu. A summary of investor rights is available in English from www.invescomanagementcompany.lu. The management company may terminate marketing arrangements. Not all share classes of this fund may be available for public sale in all jurisdictions and not all share classes are the same nor do they necessarily suit every investor.

© 2024 Morningstar. All rights reserved. The information contained herein: (1) is proprietary to Morningstar and/or its content providers; (2) may not be copied or distributed; and (3) is not warranted to be accurate, complete or timely. Neither Morningstar nor its content providers are responsible for any damages or losses arising from any use of this information.

Issued by Invesco Management S.A., President Building, 37A Avenue JF Kennedy, L-1855 Luxembourg, regulated by the Commission de Surveillance du Sectéur Financier, Luxembourg. Jersey: Consent under the Control of Borrowing (Jersey) Order 1958 (the "COBO Order") has not been obtained for the circulation of this document. The offer that is the subject of this document may only be made in Jersey where it is valid in the United Kingdom. In Guernsey the fund can only be promoted to Professional Clients. Switzerland: Issued in Switzerland by Invesco Asset Management (Schweiz) AG, who act as representative for the funds distributed in Switzerland. Paying agent in Switzerland: BNP PARIBAS, Paris, Zurich Branch, Selnaustrasse 16 8002 Zürich. The Prospectus, Key Information Document, and financial reports may be obtained free of charge from the Representative. The funds are domiciled in Luxembourg. Dubai: Issued for Professional Clients only by Invesco Asset Management Limited, Index Tower Level 6 - Unit 616, P.O. Box 506599, Al Mustagbal Street, DIFC, Dubai, United Arab Emirates. Regulated by the Dubai Financial Services Authority. Additional information for financial intermediaries in the United States: This document is intended for distribution to US financial intermediaries for informational purposes and in relation to their activities with offshore clients only. The Funds are not registered under any US securities law, and may not be offered or sold directly or indirectly in the US, its territories or possessions, nor to any US persons, citizens or residents. The Fund must not be marketed on US soil. Issued in the US by Invesco Distributors, Inc., 11 Greenway Plaza, Suite 1000, Houston, Texas 77046, USA. Invesco Distributors, Inc. is the appointed US sub-distributor of the Invesco Funds SICAV. All entities are indirect, wholly owned subsidiaries of Invesco I td.

Invesco Gold & Special Minerals Fund

C-Acc Shares

31 July 2024

SFDR (Sustainable Finance Disclosure Regulation)

The Fund complies with Article 8 with respect to the EU's Sustainable Finance Disclosure Regulation*. As such, the fund promotes, among other characteristics, environmental or social characteristics or a combination of those characteristics. In addition, the companies in which the fund invests follow good governance practices. *Regulation (EU) 2019/2088 on sustainability - related disclosures in the financial services sector.

Exclusion Framework

The Fund embeds an exclusionary framework to specific activities based on UN Global Compact, severe governmental sanctions, revenue thresholds for certain activities linked to environmental and/or social criteria, as well as ensuring that companies follow good governance practices. The list of activities and their thresholds are listed below. For further details on the exclusion framework and characteristics applied by the fund please refer to the website of the manager https://www.invescomanagementcompany.lu:

UN Global Compact	- Non-Compliant
Country sanctions	- Sanctioned investments are prohibited*
Controversial weapons	- 0% of revenue including companies involved in the manufacture of nuclear warheads or whole nuclear missiles outside of the Non-Proliferation Treaty (NPT)
Coal	- Thermal Coal extraction: >=5% of revenue - Thermal Coal Power Generation: >=10% of revenue
Unconventional oil & gas	- >= 5% of revenue on each of the following: Artic oil & gas exploration; Oil sands extraction; Shale energy extraction;
Tobacco	- Tobacco Products production: >=5% of revenue - Tobacco related products and services: >=5% of revenue
Others	- Recreational cannabis: >=5% of revenue
Good governance	 Ensure that companies follow good governance practices in the areas of sound management structures, employee relations, remuneration and tax compliance

*At Invesco we continuously monitor any applicable sanctions, including those imposed by the UN/US/EU and UK. These sanctions may preclude investments in the securities of various governments/regimes/entities and as such will be included in our compliance guidelines and workflows (designed to ensure compliance with such sanctions). The wording of international sanctions is something that we pay particular attention to as there are occasions where sanctions can exist in limited form, for example allowing investments in the secondary market. In addition to sanctions targeting entire countries, there are other thematic regimes, which may focus for example on human rights, cyber attacks, terrorist financing and corruption, which may apply to both individuals and/or entities/corporations.

Any investment decision should take into account all the characteristics of the fund as described in the legal documents. For sustainability related aspects, please refer to: https://www.invescomanagementcompany.lu/lux-manco/literature.

Invesco's Commitment to ESG

Invesco has an investment-led ESG approach. We provide a comprehensive range of ESG-focused capabilities that enable clients to express their values through investing. We also integrate financially material ESG considerations across our investment platform, taking into account critical factors that help us deliver strong outcomes to clients.