

Summary of fund objective

The objective of the Fund is to achieve long-term capital growth. The Fund intends to achieve its objective by investing primarily in a concentrated portfolio of global equities issued by companies that, in the view of the Investment Manager, are geared towards the growth of the Metaverse, which is underpinned by developments in Artificial Intelligence and thus help facilitate, create, or benefit from, immersive virtual worlds for both consumers and enterprises. For the full objectives and investment policy please consult the current prospectus. Name changed from Invesco Metaverse Fund on 18 January 2024. The fund objective also changed.

Key facts





Tony Roberts Managed fund since June 2022

James McDermottroe Managed fund since June 2022

Share class launch 08 August 2022

Original fund launch 1

24 June 2022

Legal status

Luxembourg SICAV with UCITS status

Share class currency

USD

Share class type

Accumulation

Fund size

USD 251.44 mn

Reference Benchmark

MSCI AC World Index (Net Total Return)

Bloomberg code

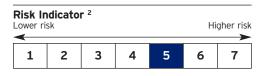
INMEFCA LX

ISIN code

LU2473541311

Settlement date

Trade Date + 3 Days



Invesco Metaverse and AI Fund

C-Acc Shares

31 July 2024

This marketing communication is for Professional investors in Continental European countries as defined in the important information section. Investors should read the legal documents prior to investing. This document may also be used by financial intermediaries in the United States as defined in the important information section.

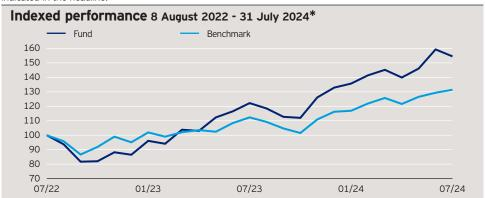
Investment risks

For complete information on risks, refer to the legal documents. The value of investments and any income will fluctuate (this may partly be the result of exchange rate fluctuations) and investors may not get back the full amount invested. The fund may invest in certain securities listed in China which can involve significant regulatory constraints that may affect the liquidity and/or the investment performance of the fund. The fund invests in a limited number of holdings and is less diversified. This may result in large fluctuations in the value of the fund. As this fund is invested in a particular sector, you should be prepared to accept greater fluctuations in the value of the fund than for a fund with a broader investment mandate. As a portion of the Fund may be exposed to less developed countries, you should be prepared to accept large fluctuations in the value of the Fund.

Fund Strategy

The fund seeks to invest in undervalued companies that help facilitate, create or benefit from the metaverse – a network of highly immersive virtual worlds for both consumers and enterprises. The fund managers take a fundamental approach to stock selection, with a focus on cash flow, balance sheet strength and business model sustainability. It will typically hold 30 to 50 stocks, diversified across the metaverse value chain.

Past performance does not predict future returns. Each period starts at the end of the indicated month. The first indicated month may not represent a full month and may start only on the launch/restructuring date indicated in the headline.



Cumulative performance*						
in %	YTD	YTQ	1 month	1 year	3 years	Since inception
Fund	16.25	19.86	-3.01	26.43	-	54.50
Benchmark	13.10	11.30	1.61	17.02	-	31.45

Calendar year performance*						
in %	2019	2020	2021	2022	2023	
Fund	-	-	-	-	53.64	
Danahmark					22.20	

Standardised rolling 12 month performance* 07.14 07.15 07.16 07.17 07.18 07.19 07.23 07.20 07.21 07.22 in % 07.15 07.16 07.17 07.18 07.19 07.20 07.21 07.22 07.23 07.24 0.00 Fund 26.43 0.00 17.02

The performance data shown does not take account of the commissions and costs incurred on the issue and redemption of units. Returns may increase or decrease as a result of currency fluctuations. The investment concerns the acquisition of units in an actively managed fund and not in a given underlying asset.

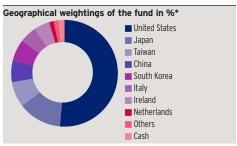
Invesco Metaverse and AI Fund

C-Acc Shares

31 July 2024

Issuers and active weights*	
Top 10 issuers	%
Microsoft Corp	6.8
NVIDIA Corp	6.3
Amazon.com Inc	6.2
Meta Platforms Inc	5.8
Taiwan Semiconductor Manufacturing Co Ltd	4.9
Accenture PLC	4.7
Alphabet Inc	4.2
Samsung Electronics Co Ltd	4.0
Sony Group Corp	3.9
Broadcom Inc	3.7

			(total holdings: 38)
Top 10 overweight	+	Top 10 underweight	-
Accenture PLC	4.4	Tesla Inc	0.9
Meta Platforms Inc	4.4	Eli Lilly & Co	0.9
Taiwan Semiconductor Manufacturing Co	4.0	JPMorgan Chase & Co	0.8
Ltd		Berkshire Hathaway Inc	0.8
Amazon.com Inc	3.8	Apple Inc	0.7
Sony Group Corp	3.8	Exxon Mobil Corp	0.7
Samsung Electronics Co Ltd	3.6	UnitedHealth Group Inc	0.7
NetEase Inc	3.0	Novo Nordisk A/S	0.6
Microsoft Corp	2.9	Visa Inc	0.6
Broadcom Inc	2.8	Mastercard Inc	0.5
Infrastrutture Wireless Italiane SpA	2.8		



Sector weightings of the fund in %* ■ Information Technology ■ Communication Services

Consumer Discretionary ■ Materials Real Estate ■ Health Care Cash

NAV	and	fees
-----	-----	------

Current NAV
USD 15.45
12 month price high USD 16.58 (11/07/2024)
12 month price low USD 11.05 (27/10/2023)
Minimum investment ³ USD 1,000,000

Entry charge Up to 5.00%

Annual management fee 1.0%

Ongoing costs 4 1.37%

Geographical weightings*

in %	Fund	Bench mark	in %
United States	51.4	64.9	Informa
Japan	13.2	5.3	Commu
Taiwan	7.7	1.8	Consum
China	6.6	2.6	Materia
South Korea	6.5	1.2	Real Es
Italy	5.2	0.6	Health
Ireland	4.7	0.4	Energy
Netherlands	1.4	1.1	Industri
Others	1.4	22.0	Others
Cash	1.9	0.0	Cash

Sector	weig	htings*	

in %	Fund	Bench mark
Information Technology	55.0	24.9
Communication Services	26.1	7.6
Consumer Discretionary	12.1	10.3
Materials	1.9	4.0
Real Estate	1.6	2.1
Health Care	1.4	11.1
Energy	0.0	4.4
Industrials	0.0	10.6
Others	0.0	25.0
Cash	1.9	0.0

Financial characteristics*

Average weighted market capitalisation	USD 935.69 bn
Median market capitalisation	USD 99.29 bn

Source: *Invesco. Costs may increase or decrease as result of currency and exchange rate fluctuations. Consult the legal documents for further information on costs. Portfolio weightings and allocations are subject to change. The weightings for each breakdown are rounded to the nearest tenth or hundredth of a percent; therefore, the aggregate weights for each breakdown may not equal 100%. The top 10 overweight and underweight positions represent the largest weighting differences between the fund and the benchmark. A discretionary cap on multiple components of the total costs is maintained. This discretionary cap may positively impact the performance of the Share Class.

Invesco Metaverse and Al Fund

C-Acc Shares 31 July 2024

Important Information

¹The Original Fund Launch date relates to the previous fund named: Invesco Metaverse Fund, which was renamed to Invesco Metaverse and Al Fund on 18 January 2024.

²The Risk Indicator is subject to change and is correct based on the data available at the time of publication.

³The minimum investment amounts are: USD 1,000,000 / EUR 800,000 / GBP 600,000 / CHF 1,000,000 / SEK 7,000,000. Please contact us or refer to the most up to date Prospectus for details of minimum investment amounts in other currencies. ⁴The Ongoing costs represent management fee and operating fee of the Share class (including the operational expenses of the underlying funds). It excludes portfolio transaction costs. It is a percentage of the value of your investment per year. This is an estimate based on actual costs over the last year, or on expected costs if newly launched.

This marketing communication is exclusively for use by Professional investors in Continental Europe. This communication may also be used by financial intermediaries in the United States as defined below. It is not intended for and should not be distributed to the public. For the purpose of the distribution of this document, Continental Europe is defined as Austria, Switzerland, Germany, Finland, France, Luxembourg, Netherlands, Sweden. By accepting this material, you consent to communicate with us in English, unless you inform us otherwise. Data as at 31 July 2024, unless otherwise stated.

This is marketing material and not financial advice. It is not intended as a recommendation to buy or sell any particular asset class, security or strategy. Regulatory requirements that require impartiality of investment/investment strategy recommendations are therefore not applicable nor are any prohibitions to trade before publication. Views and opinions are based on current market conditions and are subject to change. For information on our funds and the relevant risks, refer to the Key Information Documents/Key Investor Information Documents (local languages) and Prospectus (English, French, German, Spanish, Italian), and the financial reports, available from www.invesco.eu. A summary of investor rights is available in English from www.invescomanagementcompany.lu. The management company may terminate marketing arrangements. Not all share classes of this fund may be available for public sale in all jurisdictions and not all share classes are the same nor do they necessarily suit every investor.

© 2024 Morningstar. All rights reserved. The information contained herein: (1) is proprietary to Morningstar and/or its content providers; (2) may not be copied or distributed; and (3) is not warranted to be accurate, complete or timely. Neither Morningstar nor its content providers are responsible for any damages or losses arising from any use of this information.

Issued by Invesco Management S.A., President Building, 37A Avenue JF Kennedy, L-1855 Luxembourg, regulated by the Commission de Surveillance du Secteur Financier, Luxembourg. Switzerland: Issued in Switzerland by Invesco Asset Management (Schweiz) AG, who act as representative for the funds distributed in Switzerland. Paying agent in Switzerland: BNP PARIBAS, Paris, Zurich Branch, Selnaustrasse 16 8002 Zürich. The Prospectus, Key Information Document, and financial reports may be obtained free of charge from the Representative. The funds are domiciled in Luxembourg. Additional information for financial intermediaries in the United States: This document is intended for distribution to US financial intermediaries for informational purposes and in relation to their activities with offshore clients only. The Funds are not registered under any US securities law, and may not be offered or sold directly or indirectly in the US, its territories or possessions, nor to any US persons, citizens or residents. The Fund must not be marketed on US soil. Issued in the US by Invesco Distributors, Inc., 11 Greenway Plaza, Suite 1000, Houston, Texas 77046, USA. Invesco Distributors, Inc. is the appointed US sub-distributor of the Invesco Funds SICAV. All entities are indirect, wholly owned subsidiaries of Invesco Ltd.

Invesco Metaverse and AI Fund

C-Acc Shares

31 July 2024

SFDR (Sustainable Finance Disclosure Regulation)

The Fund complies with Article 8 with respect to the EU's Sustainable Finance Disclosure Regulation*. As such, the fund promotes, among other characteristics, environmental or social characteristics or a combination of those characteristics. In addition, the companies in which the fund invests follow good governance practices. *Regulation (EU) 2019/2088 on sustainability - related disclosures in the financial services sector.

Exclusion Framework

The Fund embeds an exclusionary framework to specific activities based on UN Global Compact, severe governmental sanctions, revenue thresholds for certain activities linked to environmental and/or social criteria, as well as ensuring that companies follow good governance practices. The list of activities and their thresholds are listed below. For further details on the exclusion framework and characteristics applied by the fund please refer to the website of the manager https://www.invescomanagementcompany.lu:

UN Global Compact	- Non-Compliant
Country sanctions	- Sanctioned investments are prohibited*
Controversial weapons	- 0% of revenue including companies involved in the manufacture of nuclear warheads or whole nuclear missiles outside of the Non-Proliferation Treaty (NPT)
Coal	- Thermal Coal extraction: >=5% of revenue - Thermal Coal Power Generation: >=10% of revenue
Unconventional oil & gas	- >= 5% of revenue on each of the following: Artic oil & gas exploration; Oil sands extraction; Shale energy extraction;
Tobacco	Tobacco Products production: >=5% of revenueTobacco related products and services: >=5% of revenue
Others	- Recreational cannabis: >=5% of revenue
Good governance	- Ensure that companies follow good governance practices in the areas of sound management structures, employee relations, remuneration and tax compliance
Military Contracting	- Military Contracting Overall >=10%

*At Invesco we continuously monitor any applicable sanctions, including those imposed by the UN/US/EU and UK. These sanctions may preclude investments in the securities of various governments/regimes/entities and as such will be included in our compliance guidelines and workflows (designed to ensure compliance with such sanctions). The wording of international sanctions is something that we pay particular attention to as there are occasions where sanctions can exist in limited form, for example allowing investments in the secondary market. In addition to sanctions targeting entire countries, there are other thematic regimes, which may focus for example on human rights, cyber attacks, terrorist financing and corruption, which may apply to both individuals and/or entities/corporations.

Any investment decision should take into account all the characteristics of the fund as described in the legal documents. For sustainability related aspects, please refer to: https://www.invescomanagementcompany.lu/lux-manco/literature.

Invesco's Commitment to ESG

Invesco has an investment-led ESG approach. We provide a comprehensive range of ESG-focused capabilities that enable clients to express their values through investing. We also integrate financially material ESG considerations across our investment platform, taking into account critical factors that help us deliver strong outcomes to clients.