

## Summary of fund objective

The Fund aims to provide long-term capital growth by investing in a portfolio of equity or equity related instruments of European companies with an emphasis on larger companies. For the full objectives and investment policy please consult the current prospectus.

## **Key facts**






John Surplice Managed fund since July 2003

James Rutland Managed fund since December 2023



Martin Walker
Managed fund since
July 2024

Share class laund 19 August 2015	:h
<b>Original fund laur</b> 02 January 1991	nch
<b>Legal status</b> Luxembourg SICA	V with UCITS status
<b>Share class curre</b> USD	ncy
Share class type Accumulation	
Fund size EUR 1.36 bn	
Bloomberg code INVACAU LX	
ISIN code LU1252825390	
<b>Settlement date</b> Trade Date + 3 Da	iys



# Invesco Pan European Equity Fund C (USD Hgd)-Acc Shares

31 July 2024

This marketing communication is for Professional investors in Continental European countries as defined in the important information section, and Dubai. Investors should read the legal documents prior to investing. This document may also be used by financial intermediaries in the United States as defined in the important information section.

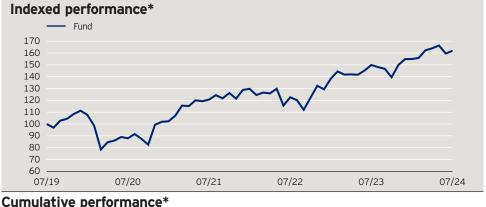
#### Investment risks

For complete information on risks, refer to the legal documents. The value of investments and any income will fluctuate (this may partly be the result of exchange rate fluctuations) and investors may not get back the full amount invested.

## Fund Strategy

At the core of the team's investment philosophy is a belief in valuation-driven, active management. The European equities team firmly believes that investors are best served by a focus on long-term investing, avoiding an over-emphasis on current trends and consensus. Companies operate in longterm cycles and so does the focus of the investment team's research. The team's approach is to take advantage of inefficiencies in the market and buy stocks at below what they believe to be their intrinsic value. The investment process is driven by fundamental stock-picking, combining both topdown and bottom-up analysis, and with a focus on valuation.

Past performance does not predict future returns. The performance period shown here starts on the last day of the first indicated month and ends on the last day of the last indicated month.



Cumulative perior						
in %	YTD	YTQ	1 month	1 year	3 years	5 years
Fund	4.53	3.00	1.49	8.04	34.21	61.90
Calendar year perf	ormance*					
in %	2019		2020	2021	2022	2023
Fund	21.84	-	·8.43	26.45	0.38	19.77

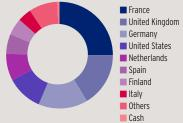
Standardised rolling 12 month performance*										
	07.14	07.15	07.16	07.17	07.18	07.19	07.20	07.21	07.22	07.23
in %	07.15	07.16	07.17	07.18	07.19	07.20	07.21	07.22	07.23	07.24
Fund	-	0.00	23.39	8.09	-7.49	-12.04	37.15	1.64	22.22	8.04
The performance da	ta shown	does not	take acco	ount of the	e commis	ssions and	l costs inc	urred on	the issue	and

redemption of units. Returns may increase or decrease as a result of currency fluctuations. The investment concerns the acquisition of units in an actively managed fund and not in a given underlying asset.

# Invesco Pan European Equity Fund C (USD Hgd)-Acc Shares 31 July 2024

Top 10 holdings*		(total holdings: 57)
Holding	Sector	%
Total	Energy	3.3
UniCredit	Financials	2.8
UPM-Kymmene	Materials	2.8
AstraZeneca	Health Care	2.7
Sanofi	Health Care	2.6
Smurfit WestRock	Materials	2.6
Roche NES	Health Care	2.5
Merck	Health Care	2.5
Deutsche Telekom	Communication Services	2.4
Banco Santander	Financials	2.3

#### Geographical weightings of the fund in %\*



Sector weightings of the fund in %\*

i

Industrials
Financials
Materials
Health Care
Utilities
Energy
Consumer Discretionary
Information Technology
Others
Cash

# Geographical weightings\*

	in %	
France	25.0	ļ
United Kingdom	16.5	ļ
Germany	14.9	ļ
United States	10.8	ļ
Netherlands	8.2	ļ
Spain	6.1	ļ
Finland	5.1	(
Italy	4.2	ļ
Others	8.7	1
Cash	0.7	(

# Sector weightings\*

	in %
Industrials	21.6
Financials	14.0
Materials	11.4
Health Care	10.3
Utilities	8.7
Energy	8.6
Consumer Discretionary	7.6
Information Technology	7.1
Others	10.1
Cash	0.7

## Financial characteristics\*

Average weighted market capitalisation	USD 62.79 bn
Median market capitalisation	USD 36.63 bn

# NAV and fees

Current NAV USD 16.40
<b>12 month price high</b> USD 17.10 (16/05/2024)
<b>12 month price low</b> USD 14.04 (23/10/2023)
Minimum investment <sup>2</sup> USD 1,000,000
Entry charge Up to 5.00%
Annual management fee 1.0%
Ongoing costs <sup>3</sup>

1.37%

#### Important Information

<sup>1</sup>The Risk Indicator is subject to change and is correct based on the data available at the time of publication. <sup>2</sup>The minimum investment amounts are: USD 1,000,000 / EUR 800,000 / GBP 600,000 / CHF 1,000,000 / SEK 7,000,000. Please contact us or refer to the most up to date Prospectus for details of minimum investment amounts in other currencies. <sup>3</sup>The Ongoing costs represent management fee and operating fee of the Share class (including the operational expenses of the underlying funds). It excludes portfolio transaction costs. It is a percentage of the value of your investment per year. This is an estimate based on actual costs over the last year, or on expected costs if newly launched.

This marketing communication is exclusively for use by Professional investors in Continental Europe and Dubai. This communication may also be used by financial intermediaries in the United States as defined below. It is not intended for and should not be distributed to the public. For the purpose of the distribution of this document, Continental Europe is defined as Austria, Switzerland, Germany, France, Liechtenstein, Luxembourg, Netherlands. By accepting this material, you consent to communicate with us in English, unless you inform us otherwise. Data as at 31 July 2024, unless otherwise stated.

This is marketing material and not financial advice. It is not intended as a recommendation to buy or sell any particular asset class, security or strategy. Regulatory requirements that require impartiality of investment/investment strategy recommendations are therefore not applicable nor are any prohibitions to trade before publication. Views and opinions are based on current market conditions and are subject to change. For information on our funds and the relevant risks, refer to the Key Information Documents/Key Investor Information Documents (local languages) and Prospectus (English, French, German, Spanish, Italian), and the financial reports, available from www.invesco.eu. A summary of investor rights is available in English from www.invescomanagementcompany.lu. The management company may terminate marketing arrangements. Not all share classes of this fund may be available for public sale in all jurisdictions and not all share classes are the same nor do they necessarily suit every investor.

© 2024 Morningstar. All rights reserved. The information contained herein: (1) is proprietary to Morningstar and/or its content providers; (2) may not be copied or distributed; and (3) is not warranted to be accurate, complete or timely. Neither Morningstar nor its content providers are responsible for any damages or losses arising from any use of this information.

Issued by Invesco Management S.A., President Building, 37A Avenue JF Kennedy, L-1855 Luxembourg, regulated by the Commission de Surveillance du Secteur Financier, Luxembourg. Liechtenstein: Paying agent in Liechtenstein: LGT Bank AG, Herrengasse 12, 9490 Vaduz, Principality of Liechtenstein. Switzerland: Issued in Switzerland by Invesco Asset Management (Schweiz) AG, who act as representative for the funds distributed in Switzerland: BNP PARIBAS, Paris, Zurich Branch, Selnaustrasse 16 8002 Zürich. The Prospectus, Key Information Document, and financial reports may be obtained free of charge from the Representative. The funds are domiciled in Luxembourg. Dubai: Issued for Professional Clients only by Invesco Asset Management Limited, Index Tower Level 6 - Unit 616, P.O. Box 506599, AI Mustaqbal Street, DIFC, Dubai, United Arab Emirates. Regulated by the Dubai Financial intermediaries for informational information for financial intermediaries in the United States: This document is intended for distribution to US financial intermediaries for informational purposes and in relation to their activities with offshore clients only. The Funds are not registered under any US securities law, and may not be offered or sold directly or indirectly in the US, its territories or possessions, nor to any US persons, citizens or residents. The Fund must not be marketed on US soil. Issued in the US by Invesco Distributors, Inc., 11 Greenway Plaza, Suite 1000, Houston, Texas 77046, USA. Invesco Distributors, Inc. is the appointed US sub-distributor of the Invesco Funds SICAV. All entities are indirect, wholly owned subsidiaries of Invesco Ltd.

#### SFDR (Sustainable Finance Disclosure Regulation)

The Fund complies with Article 8 with respect to the EU's Sustainable Finance Disclosure Regulation\*. As such, the fund promotes, among other characteristics, environmental or social characteristics or a combination of those characteristics. In addition, the companies in which the fund invests follow good governance practices. \*Regulation (EU) 2019/2088 on sustainability – related disclosures in the financial services sector.

#### **Exclusion Framework**

The Fund embeds an exclusionary framework to specific activities based on UN Global Compact, severe governmental sanctions, revenue thresholds for certain activities linked to environmental and/or social criteria, as well as ensuring that companies follow good governance practices. The list of activities and their thresholds are listed below. For further details on the exclusion framework and characteristics applied by the fund please refer to the website of the manager https://www.invescomanagementcompany.lu:

UN Global Compact	- Non-Compliant
Country sanctions	- Sanctioned investments are prohibited*
Controversial weapons	<ul> <li>0% of revenue including companies involved in the manufacture of nuclear warheads or whole nuclear missiles outside of the Non-Proliferation Treaty (NPT)</li> </ul>
Coal	<ul> <li>Thermal Coal extraction: &gt;=5% of revenue</li> <li>Thermal Coal Power Generation: &gt;=10% of revenue</li> </ul>
Unconventional oil & gas	- >= 5% of revenue on each of the following: Artic oil & gas exploration; Oil sands extraction; Shale energy extraction;
Торассо	<ul> <li>Tobacco Products production: &gt;=5% of revenue</li> <li>Tobacco related products and services: &gt;=5% of revenue</li> </ul>
Others	- Recreational cannabis: >=5% of revenue
Good governance	<ul> <li>Ensure that companies follow good governance practices in the areas of sound management structures, employee relations, remuneration and tax compliance</li> </ul>

\*At Invesco we continuously monitor any applicable sanctions, including those imposed by the UN/US/EU and UK. These sanctions may preclude investments in the securities of various governments/regimes/entities and as such will be included in our compliance guidelines and workflows (designed to ensure compliance with such sanctions). The wording of international sanctions is something that we pay particular attention to as there are occasions where sanctions can exist in limited form, for example allowing investments in the secondary market. In addition to sanctions targeting entire countries, there are other thematic regimes, which may focus for example on human rights, cyber attacks, terrorist financing and corruption, which may apply to both individuals and/or entities/corporations.

Any investment decision should take into account all the characteristics of the fund as described in the legal documents. For sustainability related aspects, please refer to: https://www.invescomanagementcompany.lu/lux-manco/literature.

#### Invesco's Commitment to ESG

Invesco has an investment-led ESG approach. We provide a comprehensive range of ESG-focused capabilities that enable clients to express their values through investing. We also integrate financially material ESG considerations across our investment platform, taking into account critical factors that help us deliver strong outcomes to clients.